Explanation on FY2014 Q1

(2013/4/1 - 2013/6/30)



Gala Inc.
2013/8/14
(This is a translation. Original shall prevail.)



- I . FY2014 Q1 Quarterly Financial Results
- II. Business Report



Quarterly PL

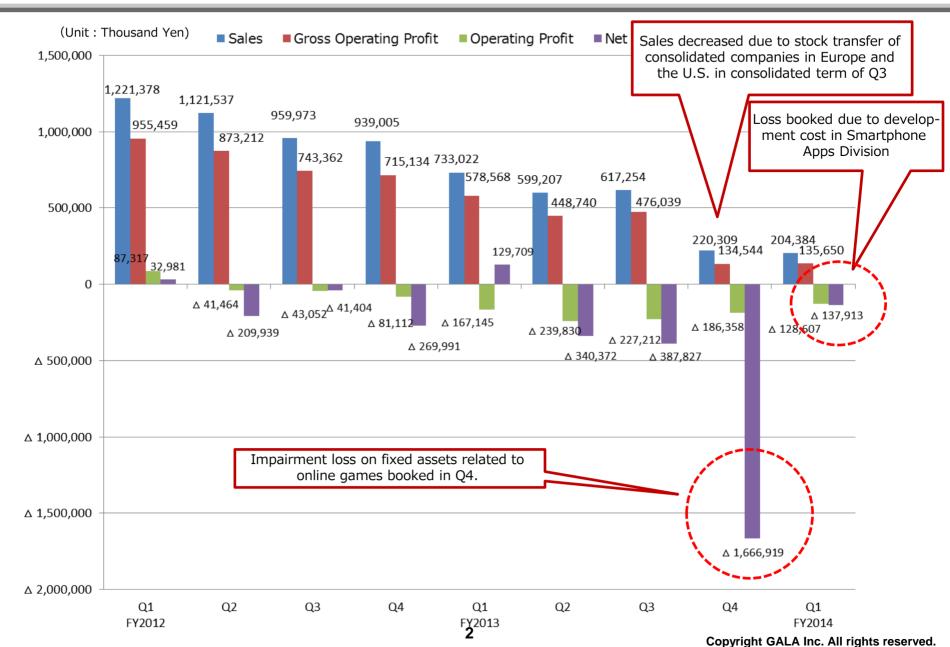
(Unit : Thousand Yen)

	Q1 (Apr 2013-Jun 2013)	-	(FY2013 Q4) Mar 2013) % (FY2014 Q1 vs. FY2013 Q4)	Same Qtr. in Previous Fiscal Year (FY2013 Q1) (Apr 2012 – Jun 2012) %(FY2014 Q1 vs. FY2013 Q1)			
Sales	204,384	220,309	△7.2%	733,022	△72.1%		
Cost of Sales	68,733	85,765	△19.9%	154,454	△55.5%		
Gross Sales	135,650	134,544	△0.8%	578,568	△76.6%		
SGA	264,258	320,902	△17.7%	745,714	△64.6%		
Operating Profit	△128,607	△186,358	-	△167,145	-		
Ordinary Profit	△110,148	△223,770	-	△102,886	-		
Net Income	△137,913	△1,666,919	-	129,709	-		

- ◆ Relative to sales of the previous qtr., decreasing sales of existing online games in all regions led to a reduction in sales. Relative to the same qtr. of the previous fiscal year, exclusion of companies in Europe and U.S. due to stock transfer in Q3 led to decreasing sales.
- ◆ Smartphone Apps Division: Apps development is in progress thus initial investment for the development led to cost burden without sales contribution.
- ◆ SGA: Relative to the previous qtr., goodwill and software amortization decreased (impairment loss was booked in the previous qtr.).

 \sim P/L Trend (Sales · Gross Sales · Operating Profit · Net Income) \sim

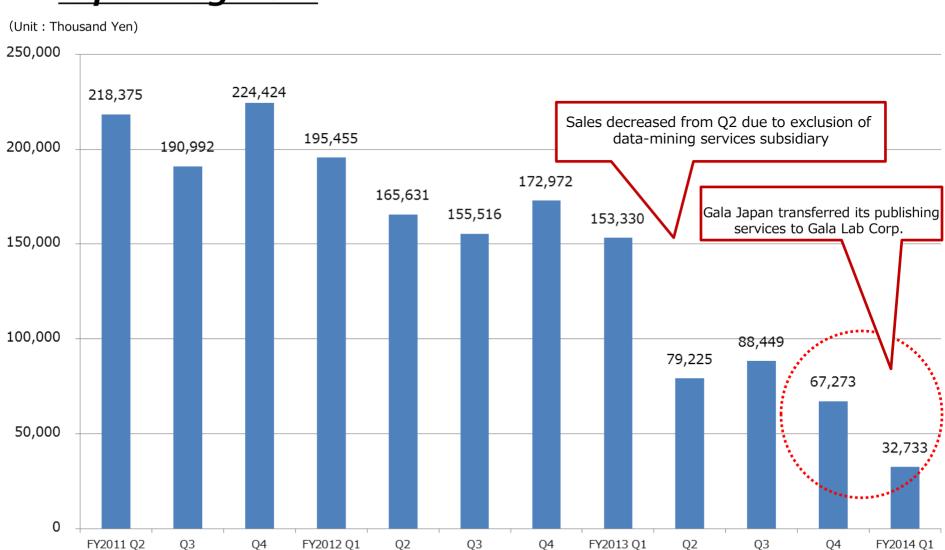




 \sim Consolidated Sales Trend of Major Segment (After Intergroup Elimination/ Adjustment) \sim



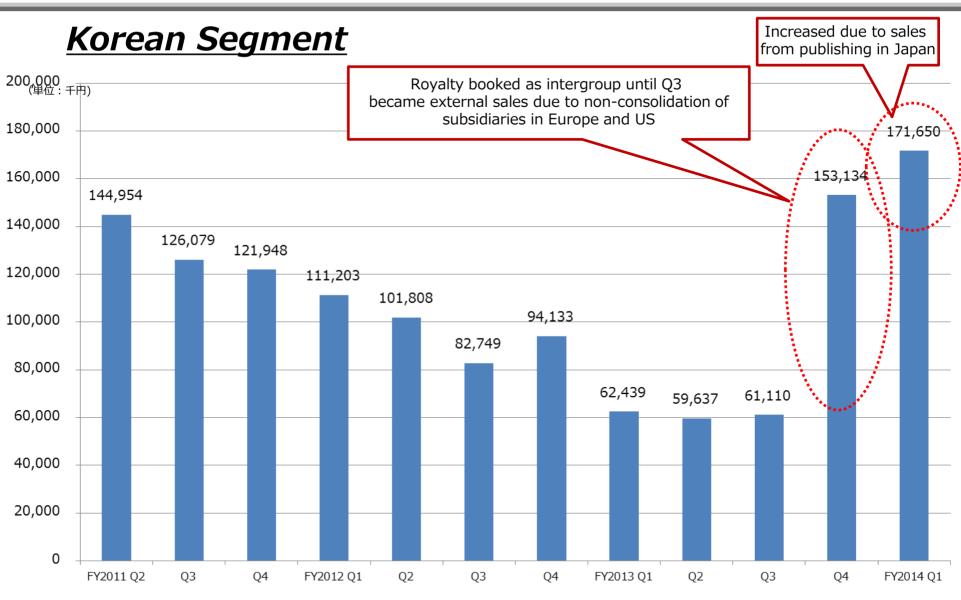
Japan Segment



Term: FY2011 Q1 - FY2014 Q1

 \sim Consolidated Sales Trend of Major Segment (After Intergroup Elimination/ Adjustment) \sim



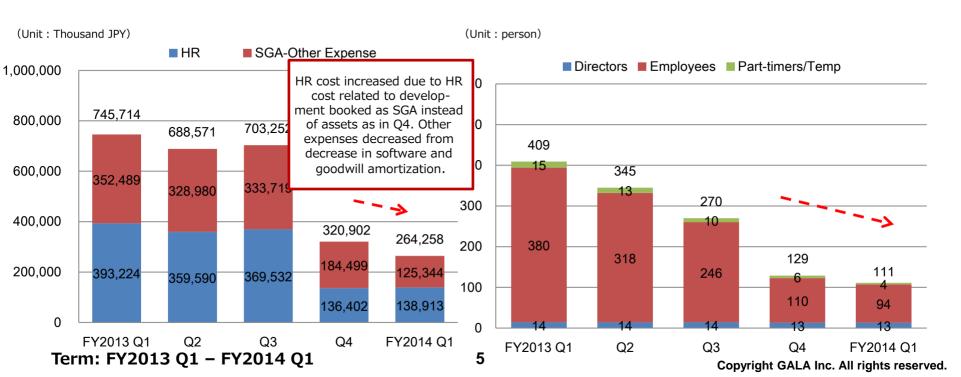




Q1 SGA and HR count (consolidated)

(Unit: Thousand Yen)

	Q1 (Apr 2013-Jun 2013)	Previous Qtr. (Jan 2013-	(FY2013 Q4) Mar 2013) % (FY2014 Q1 vs. FY2013 Q4)	Same Qtr. in Previous Fiscal Year (FY2013 Q1) (Apr 2012 – Jun 2012) %(FY2014 Q1 vs. FY2013 Q1)				
HR Cost	138,913	136,402	1.8%	393,224	△64.7%			
Other Cost	125,344	184,499	△32.1%	352,489	△64.4%			
Total SGA	264,258	320,902	△17.7%	745,714	△64.6%			





II. Business Report

II. Business ReportSmartphone Apps Business



Pleez

- ♦ iOS and Android Communication Apps
 - · Launched on 2013/8/14
 - English version and other languages planned
 - · Business Model: Advertising



Pleez



Screen Transition Diagram

Supermagical

- ♦ iOS Game Apps
- Change in schedule for Android version. Expected to be launched in Q3





Dungeons&Golf

- ♦ iOS and Android Game Apps
 - Engaged in a contract with App Bank Games for licenses other than Japan
 - · Gala Lab Corp. conducts Android development and translation
 - Expected to be launched in end of Q2







Zenobian

- iOS and Android
 - · Developer: Gala Lab Corp.
 - · Service to be launched in Q4



II. Business Report Online Game Business ~New Games~







Masquerade in Korean and Japanese

- ◆ Commercialization of Masquerade, PC Online game, began in Q1
- Adopted anime-like 3D Graphic , Flying System whereas Other Various Systems in cartoon rendering that expresses fairy-tale cuteness which will be easier to play for first time MMORPG gamers.
 - Game upgrade is being developed



Rappelz

- Q1
 Game upgrade in Korea, SE Asia, Indonesia, Russia
- Q2 Game upgrade in Middle East, Europe, U.S.



Zenobian

- Q1
 Service began in Japan
- Q2 Game Upgrade is being developed





Business Report Online Game Business ~Existing Games~



As of 2013/6/30

		Publishers																	
Game Title	Ш			Eur	Europe							Asia					SA		
	English	German	French	Turkish	Polish	Italian	Russian	Japanes e	Korean	Philippin es	Thai	Malaysi a	Singapo re	Indones ia	China	Taiwan	Spanish	Portugu ese	Arabic
Flyff Online		German Webzen Dublin						Gala		Level up	INI3				Net Ease	Macrowell		Webzen West	
Rappelz		Webzen Dublin			FUN FACTORY	Lab	Gala La	Eaglegame International		Eaglegame(M) Sdn. Bhd.	Eagle games (M) sdn. Bhd			Game Assasin Entertainment		Webzen West -	Game Power7		
Eternal Blade		Webzen Dublin						GAULE REVOLUTION	Lab					Wave Game					
Masquerade								Gala Lab											

Services in SA (Spanish, Portuguese) and Indonesia ceased.